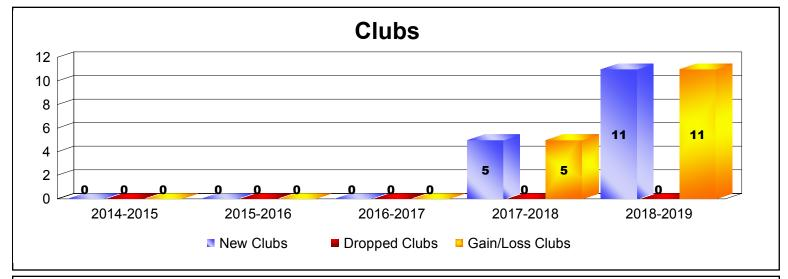
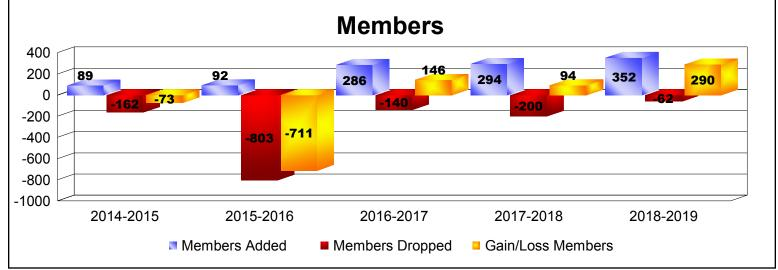
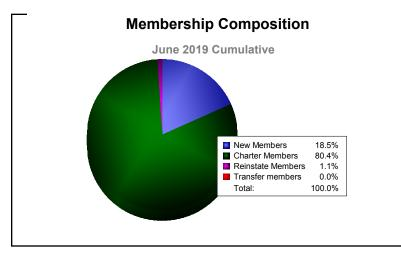
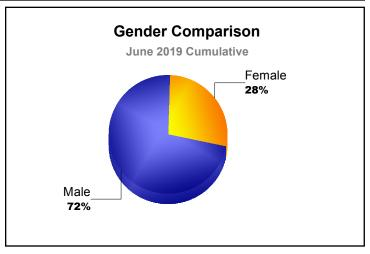
District 301A4 As of June 2019 Cumulative

Year	New Clubs	Dropped Clubs	Gain/ Loss Clubs	New Members	Charter Members	Reinstate Members	Transfer Members	Total Member Added	Total Members Dropped	Gain/ Loss Members
2014-2015	0	0	0	85	0	3	1	89	-162	-73
2015-2016	0	0	0	66	0	26	0	92	-803	-711
2016-2017	0	0	0	279	4	3	0	286	-140	146
2017-2018	5	0	5	131	145	18	0	294	-200	94
2018-2019	11	0	11	65	283	4	0	352	-62	290
Average	3	0	3	125	86	11	0	223	-273	-51









MBR0065 Page 1 of 1 10/3/2019 3:10:52PM